

IWAKI MAGNETIC DRIVE PUMPS





Solutions for chemical handling applications

The world's largest-class non-metalic magnetic drive pumps for chemical processing

The MDE Series comprises the world's largest-class non-metalic magnetic drive pumps for chemical processing, with a maximum delivery of $4.0m^3$ /min. and a maximum head of over 50 meters. The liquid end parts, plastics are made of advanced corrosion-resistant materials such as fluororesins and fine ceramics, and the major fluoroplastic-made parts are reinforced with special metal inserts for added mechanical strength and durability. These pumps have a maximum casing-pressure resistance of 1.6 MPa and a maximum operating temperature of 100°C.

MDE65



Examples of applications

CHEMICALS

Soda industry (manufacture of hydrochloric and hypochlorous acids, as well as their secondary products), manufacture of hydrofluoric acids and fluorides, manufacture of chemical fertilizers, circulation of reaction liquid in gasabsorption towers, oil refining (sulfuric acid), use in waste-acid recovery and regeneration facilities, and transfer and supply of strong acids to tank trucks at general chemical plants

PHARMACEUTICALS

Manufacture of high purity chemicals for semiconductors, manufacture of agricultural chemicals, use in factories for the synthes is of medicine, and manufacture of chemicals for water treatment

Strong Corrosion Resistance

Fluoroplastic and fine ceramic are used in the liquid end parts. These materials enable strong acids, strong alkalines, and virtually all chemical solutions to be handled.

High Levels of Durability

The exterior of the pumps is covered with ductile cast iron (FCD400). Ample pressure resistance has been provided in the rear casing through the adoption of a unique shape that prevents the concentration of stress, and a dual structure reinforced with an FRP cover. In addition, the spindle and magnet capsule, which are subject to the repetitive stress of rotational vibration, are made of fluororesin with special metal inserts. These

PLATING

Recycle filtration of plating liquid for various plating systems

• ELECTRICAL APPLIANCES Manufacture of electrolytic capacitors (etching of aluminum film), hydrofluoric-acid treatment of braun tubes, transfer of electrolytic liquid for storage batteries and dry cells, etching of printed wiring boards, and transfer of pure chemicals for semiconductors

METAL INDUSTRY

Use in alumite treatment facilities, degreasing and pickling at wire elongation plants and steel-rolling mills, use in facilities for the prepainting treatment of vehicles (degreasing and acid washing), and use in factories for the manufacture of titanium oxide, rare-earth elements, etc. are thus built to withstand sustained operation over an extended period under harsh service conditions.

Compliant with standards ISO

The basic performance, dimensions, and other particulars of the pumps are in compliance with the international standard (ISO2858, 3661, 5199). They are interchangeable with generalpurpose centrifugal pumps. Note: Model MDE 125-250 is excluded.

Back pullout construction

The pumps have back pullout construction, enabling their internals to be inspected or their component parts to be replaced without disconnecting associated piping. Moreover, the simplified construction consisting of unit components makes maintenance and inspection easy.

• MINING

Metal smelting (transfer and circulation of electrolytic liquid) and scrubber treatment of waste gases

FOOD INDUSTRY

Manufacture of monosodium glutamate (hydrochloric acid), refining of edible oils (sulfuric acid), and use in fruit-canning plants (hydrochloric acid)

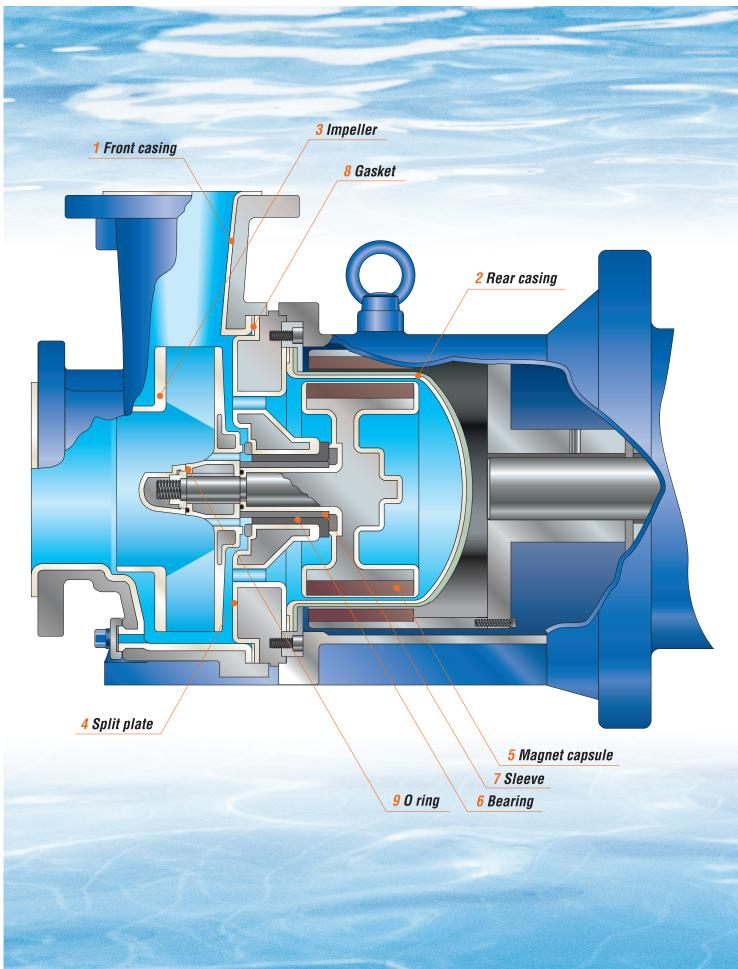
WATER TREATMENT

Washing of ion-exchange resins, and use in pure-water production facilities and salt-to-fresh brine distillation facilities

POLLUTION CONTROL

Charging of wastewater treatment chemicals into injection tanks, collection and transfer of waste liquid, and use in gas adsorption facilities (deodorization equipment, desulfurization of flue gas, etc.)

Construction and materials



2 Rear casing

The base of this component has a unique downed shape that prevents stress concentration. In addition, this component is reinforced with an FRP cover to provide the required pressure resistance. It is also designed to maximise safety by

preventing sparks from being discharged if it is accidentally contacted by the drive magnet.



Mechanical strength and pumping efficiency have been improved over previous types.

4 Split plate

This is made of fluororesin with a mold-

ed-in ductile cast steel insert. Its sturdy construction supports the rotor assembly rigidly. Moreover, it



has a back-flow port that is effective in cooling the bearing parts and discharging slurry (PAT.No.2116798).

5 Magnet capsule

The metal shaft and rare-earth magnet have a hermetically molded fluoroplastic cover. It has excellent durability and pro-



duces high torque.

6 Bearing / 7 Sleeve

The use of SIC for these parts maximises their abrasion resistance, impact resistance, and heat resistance. The sleeve system has been adopted to ease maintenance and replacement and reduce costs.

3 Impeller

The impeller with integral shroud has a molded-in metal reinforcing insert.

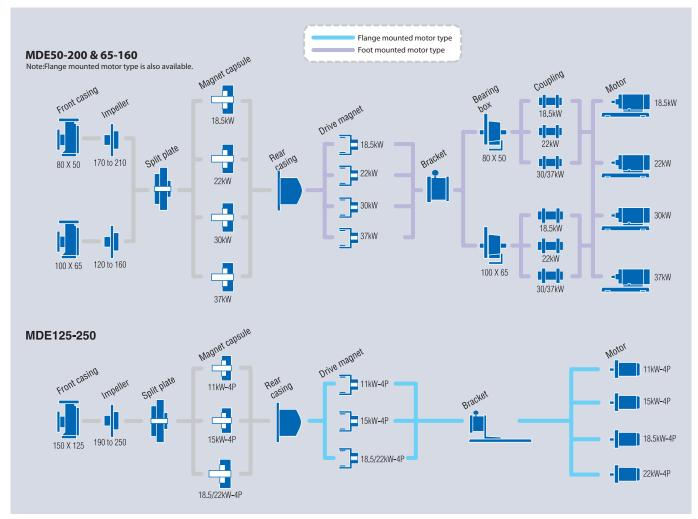


Liquid end materials

Part number	Part name	Material
1	Front casing	ETFE
2	Rear casing	PFA
3	Impeller	CFRETFE
4	Split plate	PFA
5	Magnet capsule	
6	Bearing	SiC
7	Sleeve	Sic
8	Gasket	PTFE
9	O-Ring ^{Note}	Kalrez®

Note: FKM/EPDM are also available on request.

Modular construction



Specification

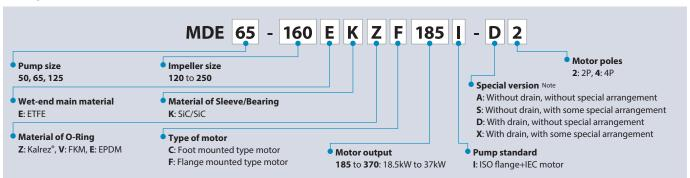
Models	Nominal bore size	Duty point (50Hz)							
Models	Inlet X Outlet	Capacity I/min	Head m	Pressure limit bar					
MDE50-200	80mm X 50mm	833	53.0	16					
MDE65-160	100mm X 65mm	1670	38.0	16					
MDE125-250	150mm X 125mm	2400	22.5	10					

Common specifications

Temperature range of liquid handled: 0 to 100°C

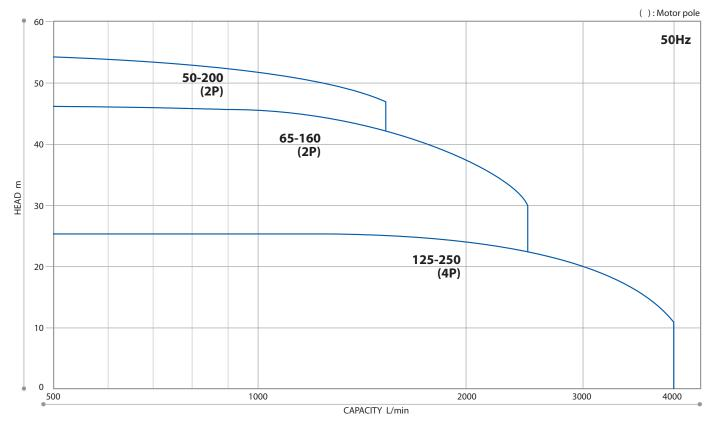
Allowable slurry: For this information, please contact us.

Pump identification

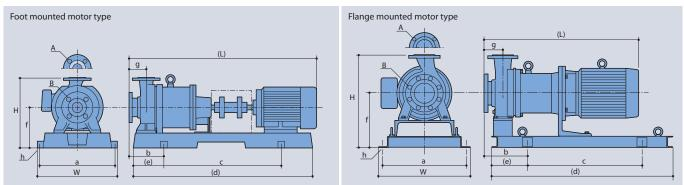


Note: Other options are also available. For detail, please contact us.

Performance curves



Dimentions in mm



Foot mounted motor type

Models	Motor kW	W	(H)	(L)	а	b	с	(d)	(e)	f	g	h	A	В	Mass kg Less motor
MDE50-200	18.5	490		1232	440	230	740	1120	190	260	100	4 - ø23 4 - ø27	50	80	350
	22		460	1262											385
	30			1300											405
	37	736	475	1358	670	245	840	1250	205	275					455
	18.5	610	435	1347	550	230	840	1250	205	235		4 - ø23	65	100	360
MDE65-160	22	010	455	1377						255	100				375
MDE03-100	30	610	455	1415											415
	37	736	475	1473	670	255	940	1400	230	275		4 - ø27			465
Note: The dimensions and mass may differ with the type of motor installed.															

Flange mounted motor type

		· · ·													
Models	Motor kW	W	н	(L)	а	b	с	(d)	(e)	f	g	h	A	В	Mass kg Less motor
MDE125-250 (4P)	11		0 645	994	550	280	740	1200 230							350
	15	610		1038					30 355	140	4 - ø27	125	150	355	
	18.5/22			1063											410

Note: The dimensions and mass may differ with the type of motor installed. Please contact us for details of MDE50-200 and MDE65-160.

MDM series

Magnetic drive process pumps with dry running capability

Specifications

- Max.discharge capacity: 1.4m³/min
- Max.head: 74m
- Main materials: CFRETFE/PFA
- Liquid temp. range: -20 to 105°C(CFRETFE), -20 to 150°C(PFA)

MXM series

Magnetic drive pumps with an excellent balance of features and performance

Specifications

- Max.discharge capacity: 600l/min
- Max.head: 29m
- Main materials: CFRETFE
 Liquid temp. range: -10 to 105°C

MX series

Withstands difficult operating conditions and offers high efficiency

Specifications

- Max.discharge capacity: 500l/min
- Max.head: 35m(MX), 30m(MX-F)
- Main materials: GFRPP(MX), CFRETFE(MX-F)
- Liquid temp. range: 0 to 80°C

SMX SERIES

Versatile self-priming magnetic drive pump with enhanced durability under abnormal operation

Specifications

- Max.discharge capacity: 345l/min
- Max.head: 18m
- Main materials: GFRPP(SMX), GFRPP(SMX-F)
- Liquid temp. range: 0 to 80°C

Caution for safety use:





https://www.iwaki.es

IWAKI Europe Branch Spain, Carretera de l'Hospitalet, 147 3a B, 08940 Cornella-Barcelona, Spain TEL: +34-934/741-638 FAX: +34-934/741-638 E-Mail: sales@iwaki.de

Before use of pump, read instruction manual carefully to use the product correctly. Actual pumps may differ from the photos. Specifications and dimensions are subject to change without prior notice. For further details please contact us.
Legal attention related to export.
Our products and/or parts of products fall in the category of goods contained in control list of international regime for export control.
The posting and copying from this catalog
The posting and copying from this category of goods contained due to export control.
The posting and copying from this category for minice that export license could be required when products are exported due to export control.
The posting and copying from this category for minice the posting and copying from this category for minice the posting and copying from this category for minice the posting and copying from this category for minice the posting and copying from this category for minice the posting and copying from this category for minice the posting and copying from this category for minice the posting and copying from this category for minice the posting and copying from this category for minice the posting and copying from this category for minice the posting and copying from this category for minice the posting and copying from this category for minice the posting and copying from the posting and copyin





