



IWAKI SELF-PRIMING MAGNETIC DRIVE PUMPS





Solutions for chemical handling applications

Chemically resistant self-priming magnetic drive pumps which can tolerate abnormal operation



The SMX-F is a horizontal self-priming magnetic drive pump made from fluororesin. Our original self-radiation structure (Patented) enhances resistance to dry running, cavitation, and closed-discharge operation. In addition, the use of standard motors extends the range of application.



SMX-F543

SMX-F441

Excellent corrosion resistance

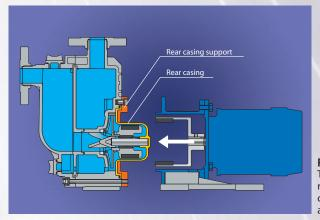
The casings, impeller assembly and magnet capsule are made of fluororesin(CFRETFE). Other wet-end parts are made of highly corrosion resistant materials such as carbon, ceramic and the like. The pumps can handle almost type of chemicals including strong acid/alkali.

Expanded versatility

The SMX-F has a modular structure to handle liquids with high specific gravities. Use of standard motors extends the range of liquid application.

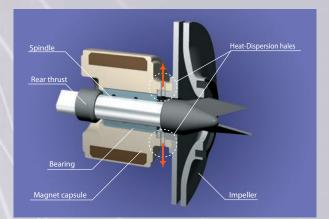
Easy maintenance

The pump wet end can be removed from the motor as a complete assembly without dismantling, thanks to an additional rear casing support. The pump wet end comprises the minimum number of parts for easy maintenance.



Enhanced durability under abnormal operation

Our original self-radiation structure (Patented) efficiently disperses bearing friction heat to protect the pump under abnormal operating conditions. In addition, our noncontact structure prevents contact between rear thrust face and bearing, to eliminate heat buildup during dry running.



Fast self-priming

Pumping up and out from top of tank

Transferring etching and plating chemical

and tanker truck

from chemical bath.

The SMX-F requires no external self-priming chambers or valves. The gas-liquid separation design ensures fast self-priming. An exceptional self-priming duration of up to 4m in only 90 seconds is now possible.

Rear casing support

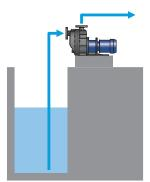
The pump wet end is easily removed from the motor by removal of 4 mounting bolts on the motor bracket. The rear casing support performs easy maintenance and draining of any residual liquid at other place.

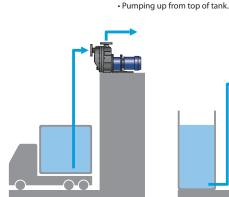
Examples of application

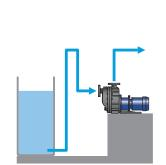
Pumping up from underground tank

Underground tank at chemical plant.Underground tank or pit of waste plant.

Sucking up chemical from truck.
 Pumping up from top of tank.

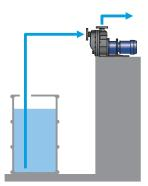




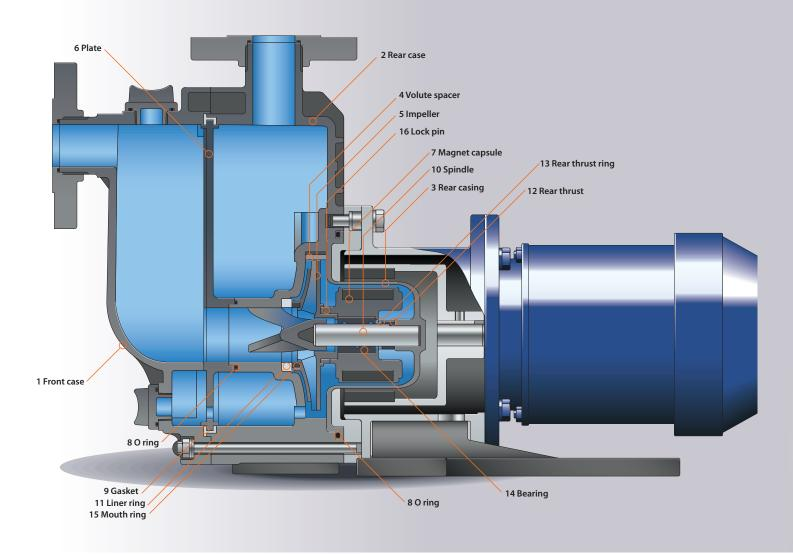


Transferring chemical from tank to tank

Transferring from main tank to daily tank.
Refilling chemical from drum to tank.



Reliability and performance are enhanced by our unique design



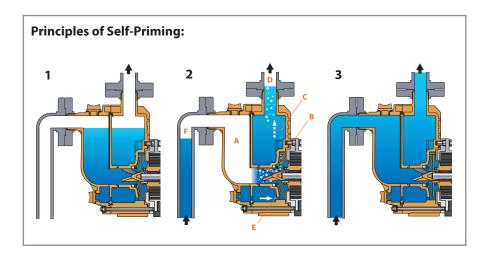
Wet-end materials

		Model	CF	RF	КК			
	Name of part	:	Cr	ΝF	ΓΓ			
1	Front case		CFRETFE					
2	Rear case							
3	Rear casing							
4	Volute space	r						
5	Impeller							
6	Plate							
7	Magnet caps	ule						
8	O ring		FKM/EPDM					
9	Gasket							
10	Spindle		High purity al	SiC				
11	Liner ring			510				
12	Rear thrust	SMX-F22,44						
	near thrust	SMX-F54	High purity al	SiC				
13	Rear thrust r	ng Note:2	_	High purity alumina ceramic	_			
14	Bearing		High density carbon	PTFE (With filler)	SiC			
15	Mouth ring		PTFE (With filler)					
16	Lock pin	Note:1	CFRETFE					

Note1: 54 type only

Note2: Exclusive for SMX-F22RF, 44RF





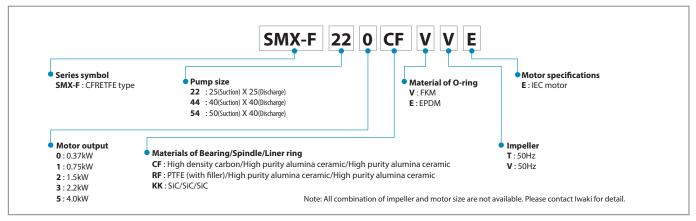
- **1** Prime the pump with liquid.
- 2 On starting, the pump will suck both gas and liquid into its inlet. This mixture moves through front case A to the front casing, where it is agitated by the impeller. The mixture is discharged through pump chamber B to rear case C, where gas and liquid separation then occurs. Gas is bled from the discharge port D while some liquid is retained. Liquid in the rear case C is fed back through circulation hole E to the front casing, where it is again mixed with entrained gas by the impeller. This recirculation & bleeding process continues until gas from the suction side F is completely expelled.
- Once all gas is expelled, normal centrifugal pump operation is resumed.
 Sufficient liquid remains in the casing for subsequent self-priming once the pump is stopped.

Specifications

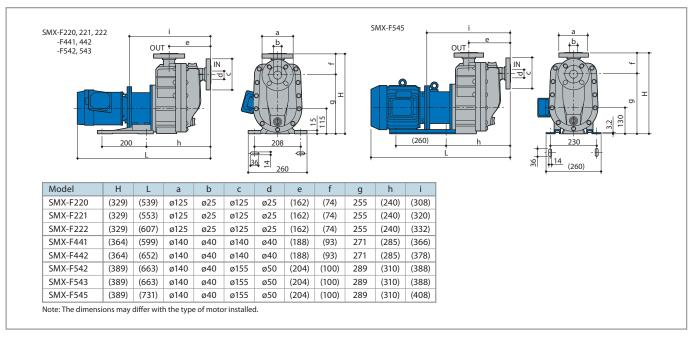
Model	Connection Suction X Discharge (mm)	Impeller	Cycle (Hz)	Min. capacity (L/min)	Standard specification (L/min-m)	Max. capacity (L/min)	Motor (kW 2p)	Resisting pressure limit (MPa)	Mass Less motor (kg)
SMX-F220	25 X 25	V	50	- 10	80 - 7.5	90	0.37	0.28	14
SMX-F221	25 X 25	т	50		100 - 12.5	115	0.75	0.28	14
SIVIA-F221		V	50		80 - 7.5	125			
SMX-F222	25 X 25	Т	50	10	100 - 12.5	155	1.5	0.28	17.5
SMX-F441	40 X 40	Т	50		100 - 13.5	135	0.75	0.33	15.5
SMX-F442	40 X 40	Т	50		150 - 11.8	280	1.5	0.33	19
SMX-F542	50 X 40	V	50		100 - 19.8	155	1.5	0.40	28
SMX-F543	50 X 40	Т	50	20	250 - 16.0	440	2.2		
31117-1-243		V	50		200 - 16.0	410	2.2		
	FO X 40	Т	50		250 - 16.0	440	4.0		36
SMX-F545	50 X 40	V	50		200 - 16.0	410	4.0		

• Temperature range of handled liquid: 0 to 80°C (The self-priming height limit decreases at high temperatures.)

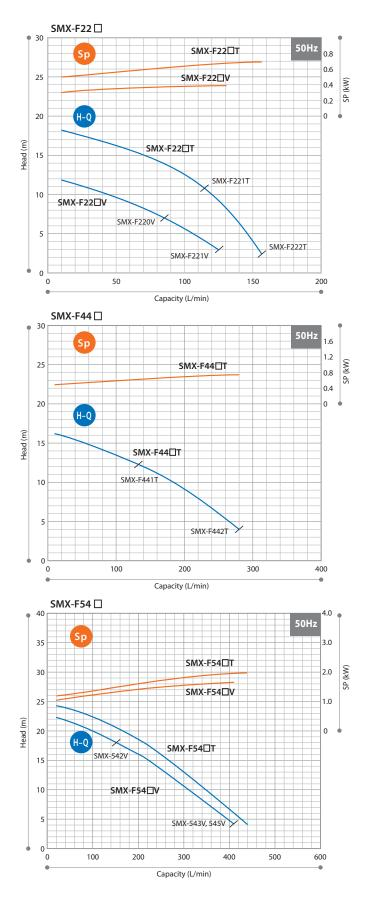
Pump identification



Dimensions in mm



Performance curves

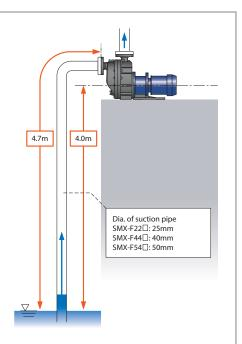


Precautions on the selection of pumps

- The performance curves on this catalogue are based on the operation with 20°C clean water in flooded suction. Keep a margin (3% of the curves) when selecting the pump.
- 2.The magnetic pump cannot run continuously with a closed-discharge. Be sure to observe the minimum flow rate. The minimum flow rate SMX-F22□: 10L/min SMX-F34□: 10L/min SMX-F34□: 20L/min
- 3.Select a pump model according to liquid specific gravity. Aiways keep 10% allowance to motor output. Pump shaft power Sp x Specific gravity x 1.1 (margin) ≦ Motor output
- 4.The self-priming performance (4m in 90 seconds) is based on the operation with 20°C clean water on the right piping condition. Self-priming performance varies with liquid temperature, characteristics and piping conditions. Obtain a rough guide of the highest possible self-priming height at each liquid specific gravity by the following formula. The highest possible self-priming height[m] = Self-priming height with clean[m] / Liquid specific gravity

Self-priming considerations

- 1.The diameter of the piping on the suction side should be the same as that of the pumps inlet port: SMX-F22□: 25mm SMX-F44□: 40mm SMX-F54□: 50mm
- and the length of the piping should be limited to less than 4.7m. A larger pipe diameter or longer piping could adversely affect the self-priming performance, or could even hinder the self-priming process itself.
- In cases where the liquid level fluctuates, take the height from the lowest liquid level as the maximum self-priming height.
- **3.**Always perform priming before first operation, and start the pump only after the pump chamber has been filled with the handled liquid.
- **4.**To prevent early deterioration, avoid frequent start/stop of the pump.
- 5.If a foot valve is installed on the suction pipe, pipe resistance may increase so that the pump cannot suck liquid enough.



Optional accessories

Iwaki pump protector DRN series

Detects unusual pump operating conditions including dry-running and overload

The DRN model protects equipment (including pumps) from damage! Minimizes production downtime. Identifies possible causes of alarms so they can be investigated and addressed.

Multiple Input Easy operation

Bar graph Logging capability Communication Two analog, one digital, one temperature input and one current input Equipped with EASY setup mode to remember the operation status and set the lower/upper limit values, as well as AUTO setup mode Visible indication of current operating status Data log feature for preventative maintenance scheduling RS485 external communication capability



Specifications

Model	DRN-01	DRN-02	
Amperometric range	0.5-30.00A	5.0-200.0A	
Unit's source voltage	AC100-240V 50Hz 10VA		
Operating temperature	0-40°C		
Operating humidity	35–85%RH		



https://www.iwaki.nl IWAKI Europe Branch Holland, Platinastraat 41, 554 NC Hengelo, Netherlands TEL: +31-74/242-0011 FAX: +49-2154/925-448 E-Mail: info@iwaki.nl

Before use of pump, read instruction manual carefully to use the product correctly. Actual pumps may differ from the photos. Specifications and dimensions are subject to change without prior notice. For further details please contact us.
Legal attention related to export. Our products and/or parts of products fall in the category of goods contained in control list of international regime for export control. The posting and copying from this catalogue without permission is not accepted firmly.

CAT-E 0057-06